

CORE FUNCTIONS OF EMCC

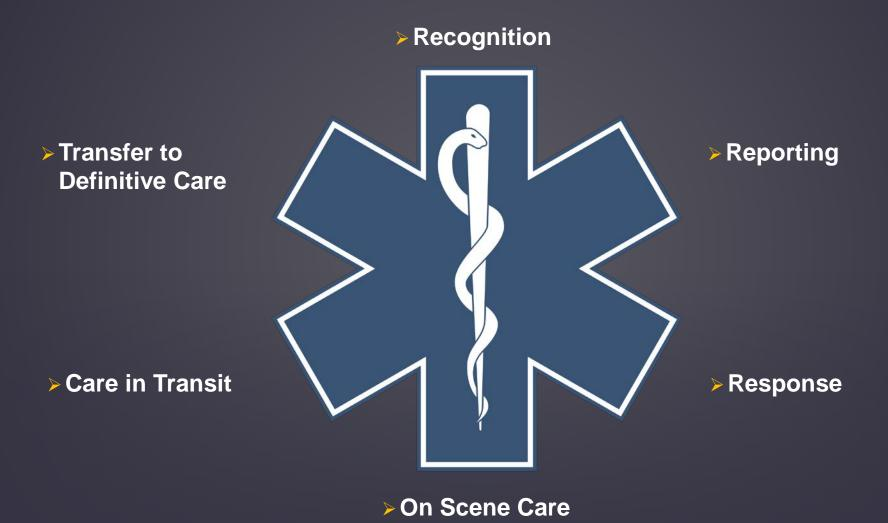
- Review Ambulance Operations In Napa County
- Act In An Advisory Capacity To The Napa County Board Of Supervisors and The Local EMS Agency
- Review Emergency Medical Care Offered Within Napa County
 - Cardio-Pulmonary Resuscitation (CPR)
 - Public Access Defibrillation (PAD)
 - First Aid Practices

MEMBERSHIP OF EMCC

- Air Ambulance Provider
- American Red Cross
- Angwin Community Ambulance
- California Highway Patrol Air Operations
- City of Napa Central Dispatch
- Department of State Hospitals Napa
- EMS Training Programs
- Medical Advisory Committee
- Municipal / District Fire Departments
- Napa County Ambulance EOA Provider

- Napa County Fire / CAL Fire
- Napa County Sheriff
- Public Members
- Queen of the Valley Medical Center
- St. Helena Hospital
- Veterans Home of California Yountville
- Napa County Liaisons
 - EMS Administrator
 - Executive Office and Board of Supervisors
 - Health Officer

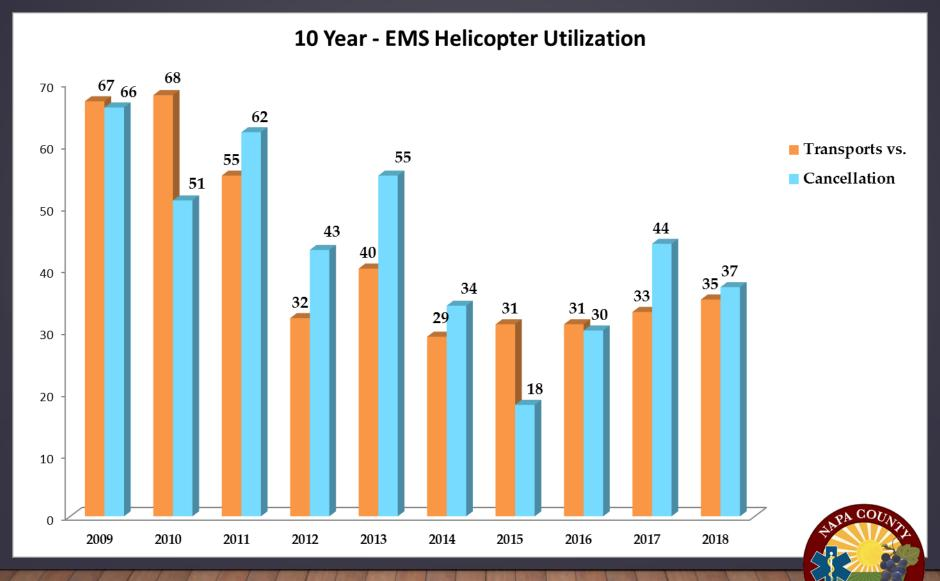
THE SYSTEM OF EMS



GROUND AMBULANCE OPERATIONS

GROUND AMBULANCE TRANSPORTS BY PROVIDER - 2018			
Provider	ALS	BLS	Total
American Medical Response	14,440	2,432	16,873
Napa State Hospital	-	576	576
Angwin Community Ambulance	-	219	219
Piner Napa Ambulance	-	1,740	1,740
Falcon Critical Care Transport	-	262	262
Falck/Verihealth	-	1,721	1,721

AIR AMBULANCE OPERATIONS



ENCY MEDICAL

HANDS-ONLY CPR THROUGHOUT NAPA COUNTY



Number of people 2018

4396

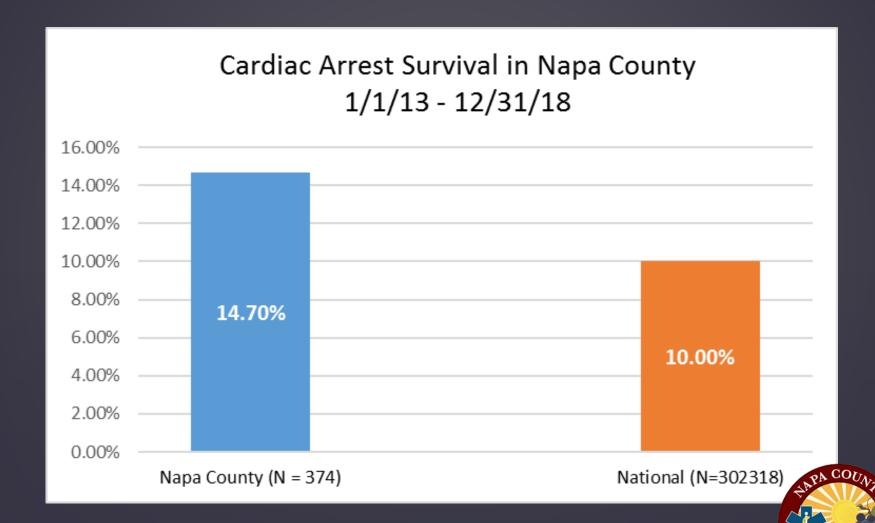


Number of events taught in 2018

37

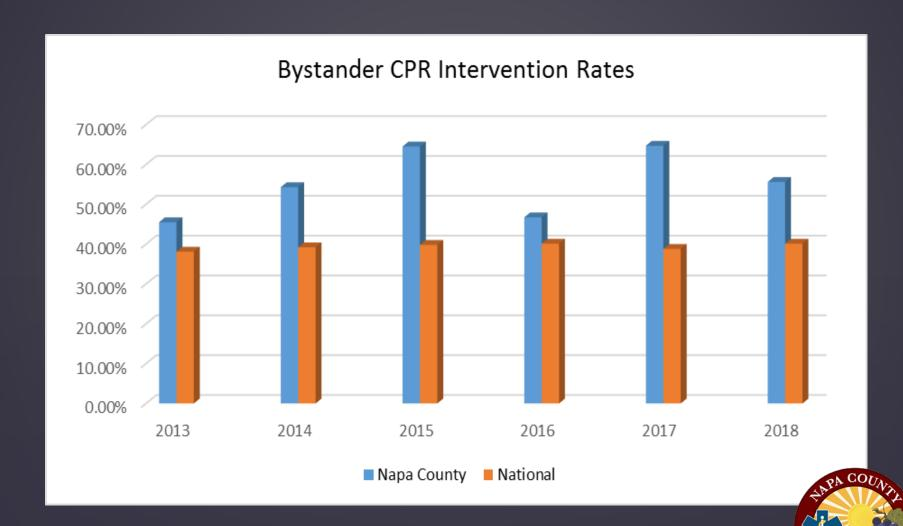


CARDIAC ARREST SURVIVAL



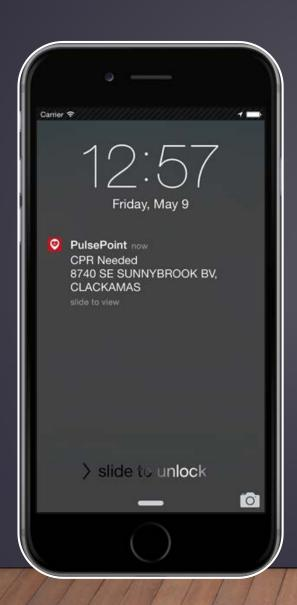
NCY MEDICAL

CARDIAC ARREST SURVIVAL



ENCY MEDICALS

PULSEPOINT



- Use of the APP is discussed at all HOCPR training and community events
- Steady progress in the number of registered users





CURRENT NAPA COUNTY HEARTSAFE COMMUNITIES

- City of American Canyon
- City of Calistoga
- City of Napa



SURVIVORS' REUNION

- > 7th Annual Event, May 15th, 2018
- 5 Survivors Were Reunited With Their Rescuers This Year
- 4 Fire Heroes & A Organ Donor Family Was Recognized
- Supported Fully By Donations From The Community
- Event Covered And Published By Napa Valley Register





EMCC ACCOMPLISHMENTS FOR 2018

- Attended and instructed hands only CPR at 37 different events county-wide
- All AEDs within the County that are publicly available were registered in the PulsePoint application and made immediately available to citizen responders
- Increased public awareness of PulsePoint application

EMCC GOALS FOR 2019

- Continue to identify AED locations in Napa County
- Continue to conduct event based hands only CPR training at least once per month.
- Continue collaborating with key community partners towards additional HeartSafe Community designations
 - > St. Helena
 - Angwin
 - Yountville



Napa County Emergency Medical Services Agency

2018 Annual Report

Presented to the Napa County Board of Supervisors May 21, 2019






EMS Agency Staffing Update


- EMS Administrator
- EMS Medical Director (contractor)
- EMS Specialist Operations & Disaster
- EMS Specialist Clinical Systems
- EMS HHSA Tech I




Plans & Updates

- EMS Plan, EMS Continuous Quality Improvement Plan (EQIP), and Trauma Services Plan all approved by the State EMS Authority in 2018
- 2019 plans will be submitted in July







Systems of Care

- Trauma Care:
 - Queen of the Valley Level III Trauma
 Center
 - Currently under a standard periodic review by the American College of Surgeons and the Napa County EMS Agency
- STEMI (Heart Attack) Care:
 - St. Helena and Queen of the Valley



Systems of Care

Stroke

- New Stroke System of Care was implemented on January 1, 2019.
- Care provided at Queen of the Valley Medical Center
 - Out of county facilities
 - Kaiser Vallejo
 - Sutter Solano



American Medical Response (AMR) Contract Performance

- American Medical Response contract was extended by the Napa County Board of Supervisors in 2016.
- Contract extension started January 2017 and will provide emergency ambulance services through 2021



Ambulance Franchise Timeline

- EMS System Assessment & Evaluation
 - Complete by June 30, 2020
- Request for Proposals
 - Release by January 2, 2021
 - Vendor selected by May 31, 2021
 - Contract negotiations complete by July 31, 2021
- New vendor begins providing services on January 2, 2022

AMR Contractual Performance

- AMR met all contractual response time requirements for calendar year 2018.
- Contract calls for 90% response time compliance.
 - AMR responded on time to 94.81% of all requests for service in 2018.

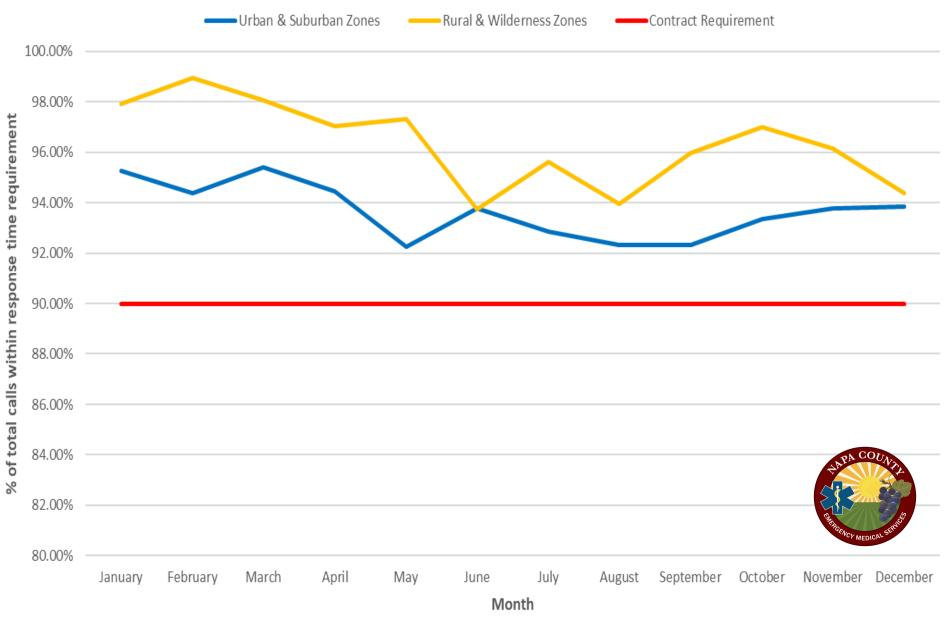


Monthly Response Time Performance

2018 Overall ALS Ambulance (AMR) Response Time Compliance Feb. March April Month May July Aug. Sept. Oct. Nov. Dec. Jan. June 96.05% 96.05% 95.23% 93.76% 93.65% Percent 95.56% 93.83% 92.74% 93.17% 94.53% 94.04% **Minimal** Percent 90.00% 90.00% 90.00% 90.00% 90.00% 90.00% 90.00% 90.00% 90.00% 90.00% 90.00% 90.00% **Allowed**



American Medical Response: Response Time Compliance January 2018 - December 2018



EMS Annual Report

 Thank you for the opportunity to provide this report.

• Questions?

