

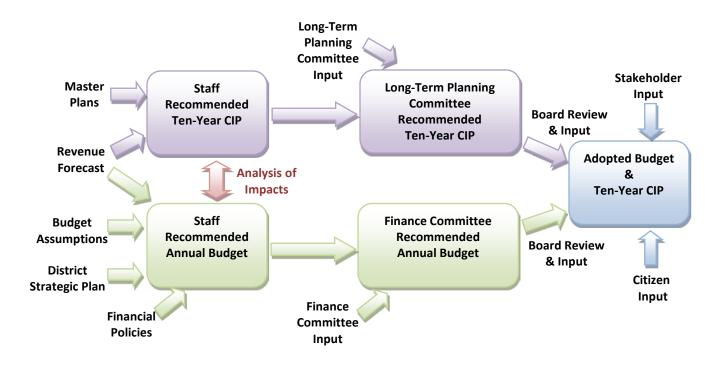


FY 2018/19 Operating and Capital Budget

Napa Sanitation District Board of Directors Meeting June 6, 2018



Budget Development Process





Budget Development Process

- ➤ Jan Finance Committee Set Budget Assumptions
- ➤ April Finance Committee Review Ops Budget
- April Long Term Planning Committee CIP
- May Operating Budget Presentation
- ➤ May Ten-Year CIP Presentation
- ➤ June Adopt FY 2018/19 Operating and Capital Budget and Ten-Year CIP









Sewer R&R - 2% goal

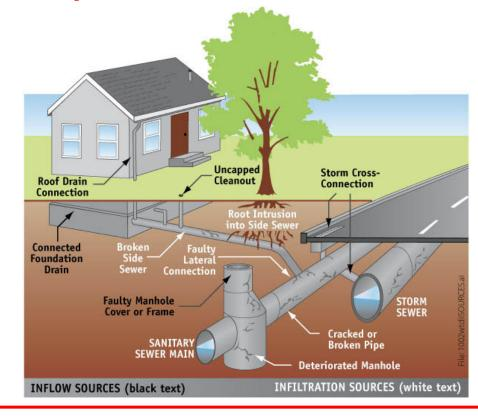






Reduce 1&1







Reduce Pension UAL





Reduce or maintain operating costs







Fairness in rate setting









Planning for the Future

- Lower long-term liabilities
- Balanced forecast
- Funded reserves







- Includes Strategic Plan Directives
 - Sewer rehabilitation and I&I projects
 - Asset management implementation
 - Browns Valley Road Trunk and WNPS
 - Rate methodology study
 - Strategic plan update
 - Winery waste treatment options study
 - Alternative chemicals study











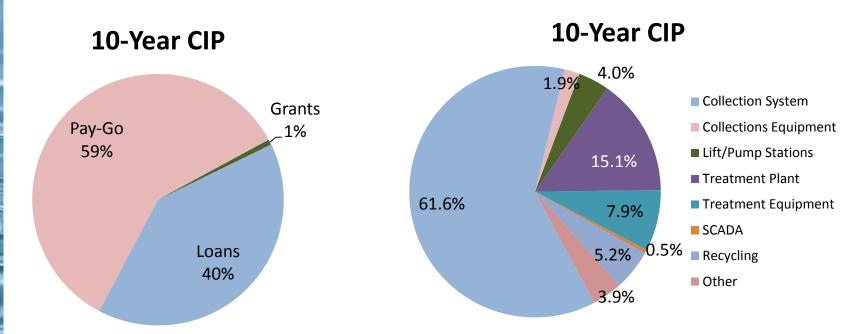
- Limited Growth in Operating Budget
 - 1.45% Increase in Operating Expenses
 - Salary & Benefits increase 4.0%
 - Services & Supplies decrease 2.5%

Annual Increase	es in Oper	ating Budge	t
------------------------	------------	-------------	---

FY 14/15	FY 15/16	FY 16/17	FY 17/18	FY 18/19
1.0%	2.5%	1.2%	0.1%	1.45%

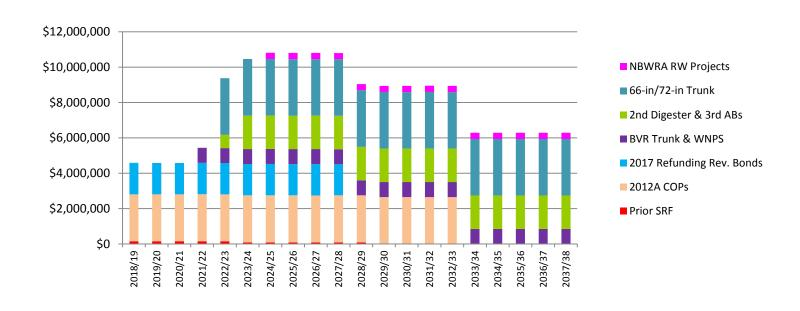


Capital Improvement Plan



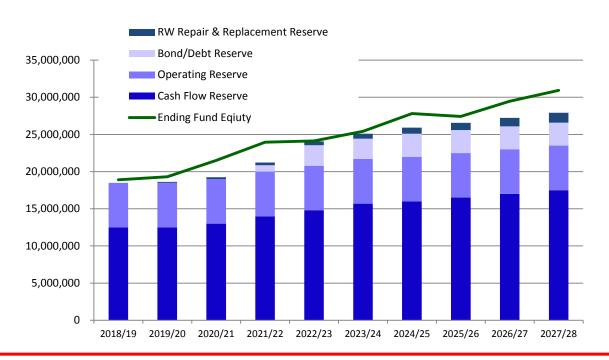


Projected Debt Service





Ending Fund Equity Projections







Questions & Comments





Acknowledgements