


### Health & Human Services Agency

## Emergency Food System Study

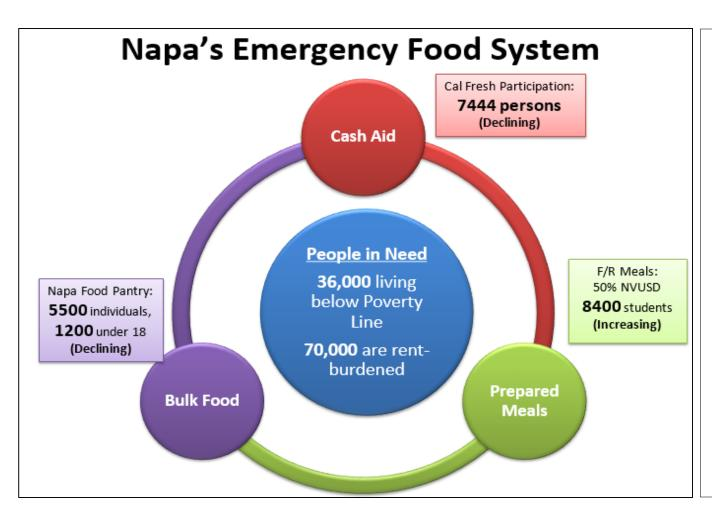
A user-centered study of barriers to emergency food access in Napa County


Jennifer Henn Jennifer Palmer

7/10/18



### **Emergency Food System Study**








## Live Healthy Napa County & Public Health

# Why is LHNC focused on food insecurity?

- Increases risk of adverse health outcomes
- Complicates ability to manage illness
- Is linked to higher health care costs
  - ➤ Food insecure households spend an average of 45% more on medical care


Reference: Carlson, S., Keith-Jennings, B. 2018. Center on Budget and Policy Priorities: SNAP Is Linked with Improved Nutritional Outcomes and Lower Health Care Costs



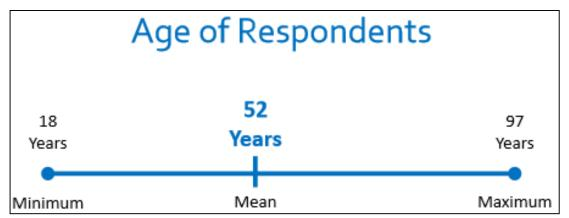
### Study Vision and Timeline

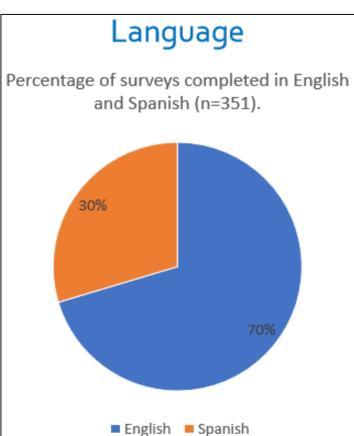
### January - June 2018

- 3 partner meetings:
- 33 community partner organizations
- 450 surveys collected
- 3 focus groups conducted:
  - 1. Older adults,
  - 2. Individuals experiencing homelessness, and
  - 3. Spanish-speaking, low-income families.

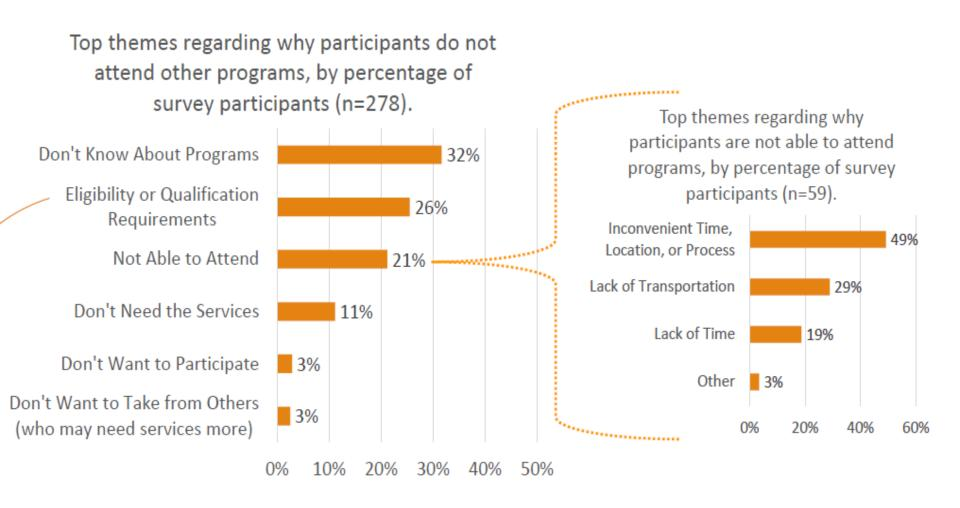


### Participant Demographics











### Q: What do you like about these programs? (for programs respondent attends)



"I get a meal 1x/day for sure. Sometimes its the only thing I eat."


At risk for food insecurity, Age 80-90



Q: Why do you or your household NOT participate in these programs? (for programs not attended)



"Have no car to pick up food and don't have any idea where most of the programs are. I am completely homeless. Have nowhere to store food"




Q: Why do you or your household NOT participate in these programs? (for programs not attended)



"Things are not set up for a working parent! I have a job & 4 kids. I don't have time to wait for hours for services.

At risk of food insecurity, Age 40-50"




### **Study Findings**

### I. Key Populations:

- I. Adults experiencing homelessness
- II. Older Adults
- III. Spanish-speaking, low-income households

### II. Findings:


- I. Cross-cutting themes
- II. Population-specific barriers
- III. Potential solutions




### **Barriers and Solutions**












### **Barriers and Solutions**











### **Barriers and Solutions**











### **Next Steps**

- JULY: Study Findings & interactive online data indicators platform (LiveStories)
- **❖ JULY 9<sup>th</sup> Meeting Outcomes:**
- AUGUST/SEPTEMBER: Share Findings with community stakeholders
- Local Food Advisory Council engagement